## Surface-mounted luminaire

## LUMATRIS - MSAL 180 S 112574000-00499493



fitted with

work equipment connected load power consumption luminous flux luminous efficacy light distribution **Beam Angle** light colour color rendering index (CRI) system of protection class of protection technology usage luminaire body lamp cover weight (net) mains supply

design fastening special features



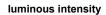
ENGINEER OF LIGHT.

LED Energy efficiency category A+ without 22-26 V; DC approx. 50 W approx. 3800 lm approx. 76 lm/W direct 90 daylight white, approx. 5600 K > 80 IP 68 - 1m/ IPX9; DIN EN 60529 Ш two-stage switchable external aluminium, anodised, aluminium coloured anodised glass screen approx. 8.0 kg built-in plug RSFPM 5/0.5 M mounted version mounting rail, tap hole 2xM6 Eco mode, light forming, connection on the rear side



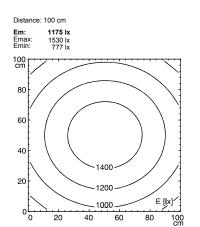
RSFPM 5/0.5 M

## illuminance

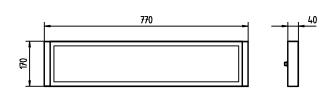


60

45



C0-C180 C90-C270 75° 200 300 400 cd/klm



Errors and technical changes excepted. Images can vary from original.