Flexible-tube luminaire ROCIA.focus - RFF 600/850/DS

113184000-00680272



fitted with

work equipment connected load power consumption luminous flux luminous efficacy light distribution light colour color rendering index (CRI) glare-free system of protection class of protection technology usage luminaire body lamp cover tubular sections balance of articulation joints weight (net) mains lead fastening

special features

Waldmann W

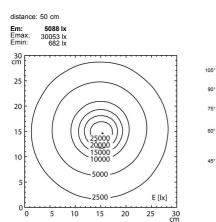
ENGINEER OF LIGHT.

LED Energy efficiency category A+ without 12-28V AC and 12-40V DC approx. 8 W approx. 600 lm approx. 75 lm/W direct, narrow-angled beam neutral white, approx. 5000 K > 80 screen IP 67 Ш switchable, continuously dimmable push button aluminium, anodised, black glass screen flexible metal tube, black friction approx. 1.8 kg approx. 3,2 m; with free stranded wires US~ConnectionStandard screw-down flange, table clamp (accessory), wall bracket (accessory) Spot with a 10° angle of radiation

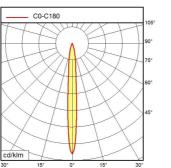
CE

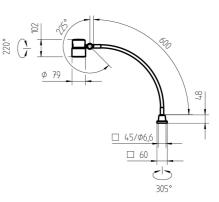


illuminance



luminous intensity





Errors and technical changes excepted. Images can vary from original. Photometric and electrical data may vary due to component tolerances