Tube luminaire RL70LE- 60 N

113282000-00710514



ENGINEER OF LIGHT.

light source

work equipment connected load Power consumption luminous flux luminous efficacy light distribution colour temperature color rendering index (CRI) glare control System of protection class of protection technology operation luminaire body weight (net) mains supply

Fastening dimension light output outside diameter side part special features LED Energy efficiency category A+ without 22-26 V; DC approx. 31.5 W approx. 2400 lm approx. 75 lm/W direct neutral white, approx. 5000 K > 80 diffuser foil IP 67 Ш switchable external polycarbonate (PC), clear, approx. 2.1 kg built-in plug ST16/2 BS pipe clamp (accessory) A=790 mm D=736 mm

A with screwed cable gland

70 mm

light forming

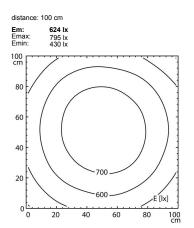
CE



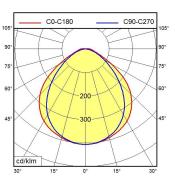


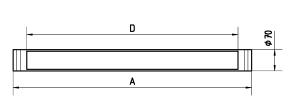
ST16/2 BS

illuminance



luminous intensity





Errors and technical changes excepted. Images can vary from original. Photometric and electrical data may vary due to component tolerances.